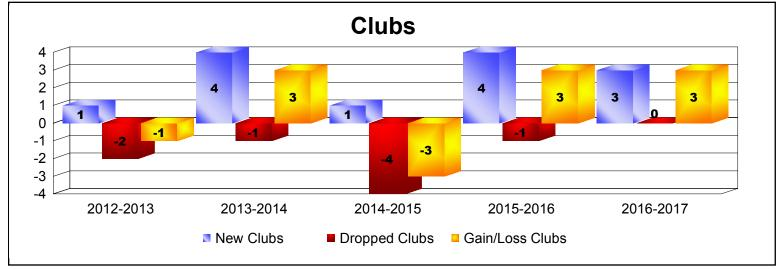
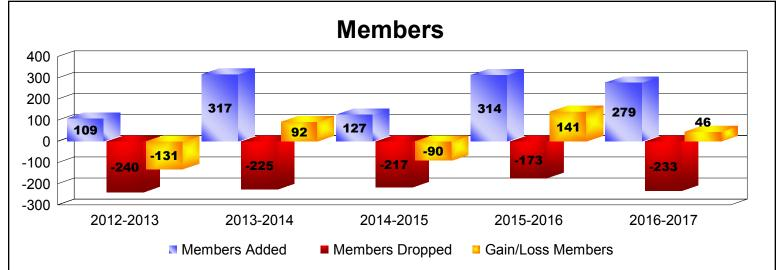
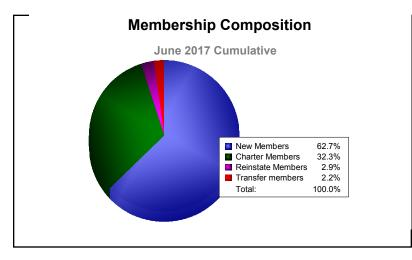
District 118 R

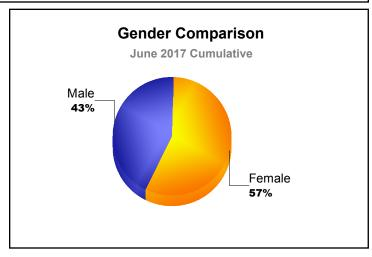
As of June 2017 Cumulative

Year	New Clubs	Dropped Clubs	Gain/ Loss Clubs	New Members	Charter Members	Reinstate Members	Transfer Members	Total Member Added	Total Members Dropped	Gain/ Loss Members
2012-2013	1	-2	-1	62	29	3	15	109	-240	-131
2013-2014	4	-1	3	137	146	26	8	317	-225	92
2014-2015	1	-4	-3	97	25	3	2	127	-217	-90
2015-2016	4	-1	3	178	121	4	11	314	-173	141
2016-2017	3	0	3	175	90	8	6	279	-233	46
Average	3	-2	1	130	82	9	8	229	-218	12









MBR0065 Page 1 of 1 7/21/2017 12:49:51PM